



Royal College of Speech and Language Therapists

Talking Mats Feedback on Speech and Language Therapy Services from January to June 2021.

Introduction

This Talking Mats resource was funded by the Royal College of Speech and Language Therapists (RCSLT). The RCSLT were aware that gathering feedback via a traditional questionnaire is problematic for many people with speech, language and communication needs. They asked Talking Mats to design a mat that would allow people to reflect on their experience. We know from the research into Talking Mats that people with communication support needs both say more and the quality of what they say is enhanced when they use Talking Mats. We are hopeful that using this set will give some rich qualitative data on the experience of attending speech and language therapy services during Covid 19.

Who should Use this Resource?

The **recommendation** from Talking Mats is that this set should be used by people who have completed their **Talking Mats foundation** training. Talking Mats appears simple but it is not simplistic. Training focuses on ensuring that the principles that were established as key in the research are adhered to. We would also recommend that you do not seek feedback from people on your own caseload, as for obvious reasons this creates a bias. Good practice would encourage that you ask other colleagues to facilitate the mat e.g. one therapist is planning to ask teaching assistants in her school who are trained in Talking Mats to support the children to complete their mats.

Talking Mats is designed to reduce the impact of communication difficulties regardless of aetiology so this resource should work across client groups, and we have designed it to work across age groups too.

The key information we would like to discover is how people feel about the way their Speech and Language Therapy has been delivered before and during the Coronavirus pandemic. We would also like to know how if there is any impact impacted on wider life.

The Structure of the Resource

Mat 1 and 2: Feedback on Speech and Language Therapy Services (choose between the 2 topics depending on mode of service delivery)

It can be difficult for people to report and remember their experiences from different times. Concepts that are used in the questionnaire like 'before and after' are hard for many people





with speech, language and communication needs to understand. Our solution is to set the mat in the place that reminds them of that time and mode of therapy i.e. where therapy was/ is delivered. We would advise that you personalise before you do the mat as to the mode of therapy.







(Personalise to actual setting)

How many mats are done depends on the individual circumstances of patients/clients. If they have only received remote SLT then they would do that mat, if they have received both modes they could be asked if they want to do two mats. If they only want to do one mat, ask them which one they want to give feedback on.

Mat 3 (My Life): Impact of communication and or dysphagia on quality of life



This Talking Mat is more abstract. It creates a space to draw out whether communication, dysphagia or therapeutic support has had an impact on quality of life. We have deliberately left this as an open framework, but we have followed the issues highlighted on the main RCSLT questionnaire.

Guidance for Mats 1-3

Mat 1 Topic: Remote SLT









Choose the mode of how the therapy is delivered, i.e. phone or video session and use that symbol (see above) as the topic symbol. If it is through a remote video session personalise to its name e.g. attend anywhere /near me / zoom

The topscale recommended is Happy with / not sure/ Not Happy with (see topscale symbols attached/at end of this document).

Option	What is meant by the symbol / additional expansion	
Technology/Access	This is about having the actual technology platforms to enable you to access therapy e.g. laptops, tablets, bandwidth to support good connections	
Activities	This is about what you do in the sessions	
Therapist	We have provided a generic symbol; but it would be better to personalise, before you reach for a photo. Remember, photos can be hard for people to express a negative view about. A hand drawn avatar or just the name might be better.	
Family/Carer Support	This is about family support to access remote therapy.	



TalkingMats

School/Other Support	This is about school /other support to access remote therapy.	
Communication Support	This is about access to any communication support you require e.g. AAC, visual timetables, etc.	
Length of Session	How long the session is.	
Number of Sessions	The frequency of sessions.	
Time of Session	When the session is.	
Information about Session	This is about the information you get about the session – if sessions are not organised directly with this person then just leave out.	
Next Steps	This is about what happens next in terms of onward referral e.g. Audiology, AAC specialist service, CAMHS, Stroke groups.	





Mat 2 Topic: Face to Face SLT



Personalise to the actual setting of the session e.g. at home, at clinic, at hospital, at school, at day centre.

The topscale recommended is Happy with / Not sure/ Not Happy with (see topscale symbols attached/at end of this document).

Option	What is meant by the symbol / additional expansion	
Travel to Session	This is about how you travelled to the session, leave out if not relevant.	
PPE	This is about the SLT using PPE e.g. masks, gloves, apron.	
Distancing	This is about using social distancing during the session.	
Activities	This is about what you do in the sessions.	
Therapist	We have provided a generic symbol but it would be better to personalise, before you reach for a photo. Remember, photos can be hard for people to express a negative view about. A hand drawn avatar or just the name might be better.	



TalkingMats

Family/Carer Support	This is about family support to access face to face therapy.	
School/Other Support	This is about school or other support to access face to face therapy.	
Communication Support	This is about access to any communication support you require e.g. AAC, visual timetables, etc.	
Length of Session	How long the session is.	
Number of Sessions	The frequency of sessions.	
Time of Session	When the session is.	
Information about Session	This is about the information you get about the session, if sessions are not organised directly with this person leave out.	
Next Steps	This is about what happens next in terms of onward referral e.g. Audiology, AAC specialist service, CAMHS, Stroke groups.	





Mat 3 Topic: My Life



This Talking Mat is more abstract. It creates a space to draw out whether communication, dysphagia or therapeutic support has had an impact on quality of life. We have provided a topic symbol however you can personalise the mat by using an appropriate photo or avatar.

The topscale scale recommended is Happy with / Not sure/ Not Happy with (see topscale symbols attached/at end of this document).

Option	What is meant by the symbol / additional expansion	
Home/ Domestic Life	This is about your life at home / your domestic life.	
Work/ Education	This is about your school / college / work.	
Social Life	This is about your friends / socialising with friends.	
Family	This is about your family.	
Health	This is about your physical health.	



TalkingMats

Communication	This is about your talking and understanding.	
Swallowing	This is about your swallowing (dysphagia).	
Mood	This is about your mental health/ well-being.	
Hobbies/ Leisure	This is about your hobbies/ interests/ leisure activities.	
? My Future	This is about your future plans/hopes.	






Recording


Once you completed please fill in the recording sheet including a photo of the mat and email to peter.just@rcslt.org.


Intellectual property

Thanks to the Royal College of Speech and Language Therapists, this set is free for you to download and use. Please be aware of the intellectual property restrictions linked to the symbols. The Symbols are designed and © to Adam Murphy and assigned to Talking Mats Ltd in perpetuity. They may not be reproduced without permission.

Top Scale Symbols:











Feedback Template - Talking Mats

Information about the thinker (person completing the Talking Mats)

1. Post code (initial 3 letters will do)	T
1. Post code (ililital 3 letters will do)	
2. Please circle country	England Scotland Wales
	Northern Ireland Other
3 Relationship of the Talking Mats listener to thinker e.g. teaching assistant, therapist on	
4. Reason for Speech and Language therapy – tick as appropriate	Help with speech and language and communication
	Help with eating and drinking
5 Why is speech and language therapy	Autism
involved – tick as appropriate	Brain injury
	Cleft lip and palate
	Hearing loss / deafness
	Developmental delay
	Developmental language disorder or
	language disorder
	Stammer
	Learning disability
	Mental health
	Selective mutism
	ADHD
	Waiting for diagnosis
	Do not know
	Other





Please insert photo of mat

Topic: Please circle which mat you used - remote / face to face/ my life

Additional Comments - include wider comments and additional information gained through doing the Talking Mat. This maybe from either verbal or non-verbal information.

Summary Key points of feedback